Run through of day - Follow link to watch video - <a href="https://flipgrid.com/d5ef3af5">https://flipgrid.com/d5ef3af5</a>

### Morning Task -


Write one more:

- 4 ──→

<u>Phonics -</u>

Today I have got Mr Thorne to help you learn our sound. I have included the link for Geraldine too! I hope you enjoy it. https://www.youtube.com/watch?v=nBajQHNOvj4

## I Spy with My Little Eye



<u>Can you</u>	spy	some	<u>ethi</u>	ng
beginning	with	- j,	V,	W
and y?				

# <u>English -</u>

Listen to Giraffes Can't Dance story here - <u>https://flipgrid.com/b1c61cb6</u>

For the next few days our focus for English lessons will be:

- To learn what we mean by the words 'different' and 'difference'
- To identify what is unique about ourselves as individuals
- To understand that everyone is different and that we are all special in unique ways

#### Today:

Today I would like you to fill in the 'things I like' section. Draw a picture of the things you like and then label them. Look at my example below.

Name: Miss Short Age: 28 Class: Year One	
Things I like Things I like Thin I like	Things I don't like
Noot burs	000
Things I am talented at	Things I need to practice more

# <u>Maths –</u>

### <u>Counting supermovers -</u>

<u>https://www.bbc.co.uk/teach/supermovers/ks1-maths-counting-</u> with-john-farnworth/zbct8xs

Have a go at joining in with the active counting video to practice your counting.

### <u>Starter -</u>

Art -



One less than 4 is 3.

We are going to focus on our teen numbers today. I would like you to copy these numbers down and then add the right amount of spots next to each number. This could be using finger paints, using crayons or the some of your toys.

12	
13	
15	
17	
11	
18	
14	
16	
A+	


Painting with tints. This week we will be discovering the artist Paul Klee. Have a look at the power point telling you all about Paul Klee and then have a go at making a good tint picture. If you don't have paint, have a go at using crayons.



## Reading -

We are going to practice our comprehension skills today. Here are fully

phonically decodable captions. Read the captions and add the extra information. You can also spend some time on Reading Eggs or Phonics Hero too.




Read the sentence. Add the information to the picture.

**Choosing time** – Learning through play, you can use this time to practice your writing, letter formation, number formation, problem solving, imagination and speaking and listening skills. Plus many more!

Story Time - Uploaded on Tapestry at 3pm.

Have a great day. Remember - be good, be kind, stay safe and do amazing things.

#### You may want to tr



# Egg Mayonnaise Sandwiches 🖲

#### Ingredients

4 hard boiled eggs (prepared in advance) 6-8 tbsp mayonnaise

butter for spreading

4-6 slices bread (white,

wholemeal or both)

tip: you could add watercress to these sandwiches, to do this you will need one large bunch.

#### Equipment

Small bowl

Fork

Knife (Sharp enough to cut bread)

#### Method

- Peel the eggs and put into the small bowl. Crush the eggs into small pieces using the back of your fork. Add the mayonnaise.
- 2. Butter your slices of bread. If you want, you can remove the crusts using the knife.
- 3. Spread half of the bread with the egg mayonnaise mixture and then put the other slices of bread on top to sandwich them together. If you chose to add watercress, put this in after the egg mayonnaise mixture.
- To serve, you can either cut the sandwiches in half or into triangles.